Staff Survey_9-2018

run on 09/21/2018







_	_
V.	

1 survey(s) 32 response(s)

Report Filters

Ethnicity: N/A **Tag:** N/A School: N/A

Gender: Role: N/A N/A

Experience: N/A Race:

N/A





1 survey(s) 32 response(s)




AdvancED Certified Content

Report Summary

Overall Score: 4.77

Network Average: 4.08



By Survey Section

Section Score | Network Average



Network Average: 4.22



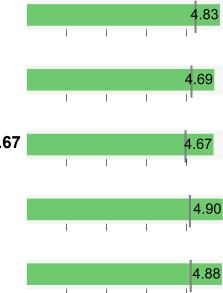
Network Average: 4.12





Using Results for Continuous Improvement: 4.88

Network Average: 4.1



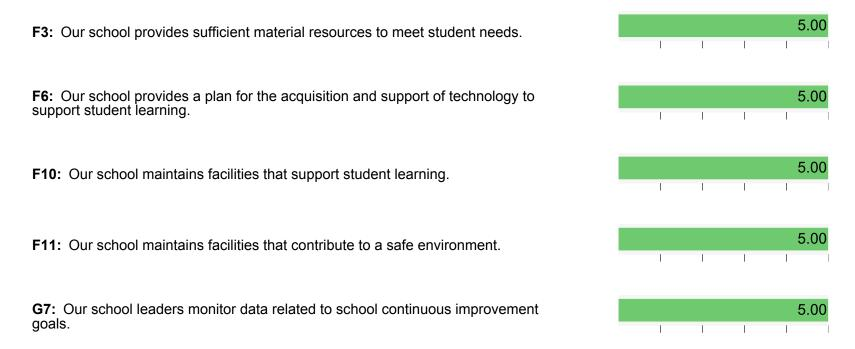


1 survey(s) 32 response(s)



AdvancED Certified Content

Highest Scoring Items







1 survey(s) 32 response(s)



AdvancED Certified Content

Lowest Scoring Items

E6: All teachers in our school provide students with specific and timely feedback about their learning.



E14: In our school, all staff members use student data to address the unique learning needs of all students.



E19: In our school, all school personnel regularly engage families in their children's learning progress.



E7: All teachers in our school use multiple types of assessments to modify instruction and to revise the curriculum.



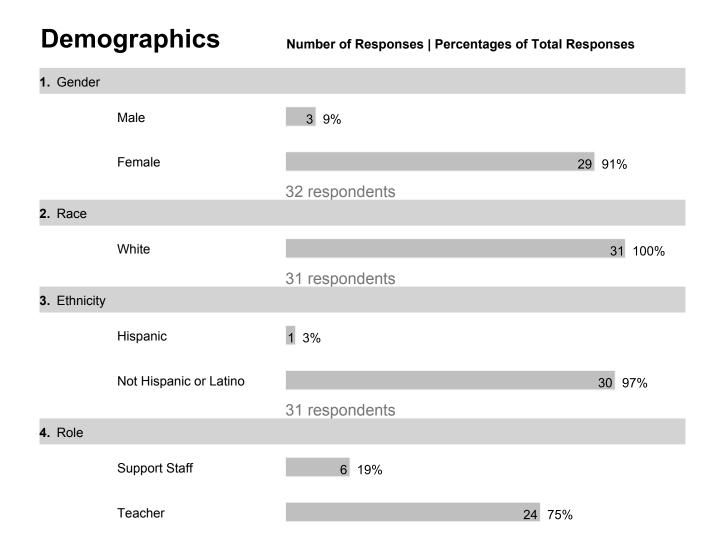
E3: All teachers in our school regularly use instructional strategies that require student collaboration, self-reflection, and development of critical thinking skills.





1 survey(s) 32 response(s)





Administrator 2 6%
32 respondents

5. Experience

Less than 1 year 3 9%

4-10 years 10 31%

11-20 years 12 38%

More than 20 years 7 22%

32 respondents



1 survey(s) 32 response(s)



AdvancED Certified Content

C. Purpose and Direction

Section score: 4.83 Network average: 4.22	Strongly Agree	Agree	Neutral	Disagree	Strongly Disagree	Not Applicable
	5	4	3	2	1	
	Number of Responses					
		Pe	rcentage o	of Total Res	ponses	
Our school's purpose statement is clearly focused on	30		0	0 0	1	0
student success.	97% 31 respondent		% 0	0%	% 3%	0%
2. Our school's purpose statement is formally reviewed and	29		1	0 0	1	0
revised with involvement from stakeholders.	94% 31 respondent		% 0	0%	3%	0%
3. Our school's purpose statement is based on shared	28	:	2	0 0	1	0
values and beliefs that guide decision-making.	90% 31 respondent		% 0	0%	3%	0%
4. Our school's purpose statement is supported by the	28		1	1 0	1	0
policies and practices adopted by the school board or governing body.	90% 31 respondent		% 3	3% 0%	3%	0%

5. Our school has a continuous improvement process based on data, goals, actions, and measures for growth.

30	0	0	0	1	0
97%	0%	0%	0%	3%	0%
31 respondents					

D. Governance and Leadership Section score: 4.69 Network average: 4.12	Strongly Agree	Agree	Neutral	Disagree	Strongly Disagree	Not Applicable
	5	4	3	2	1	
			Number	r of Respons	ses	
		Pe		of Total Res		
	22		A	4 (. 1	0
1. Our school's governing body or school board complies with all policies, procedures, laws, and regulations.	79%		<u>4</u> 4%	1 0 4% 0°		0
war an ponoico, procedureo, iawo, ana regulatione.	28 respondents		-1 /0	470	70 770	U 70
2. Our school's governing body or school board maintains a			3	2 () 1	0
distinction between its roles and responsibilities and those o school leadership.	79%		1%	7% 0	% 4%	0%
·	28 respondents	S				
3. Our school's leaders support an innovative and	23		4	0 (1	0
collaborative culture.	82%		4%	0% 09	% 4%	0%
	28 respondents	S				
4. Our school's leaders expect staff members to hold all	27		0	0 0	1	0
students to high academic standards.	96%	_	%	0% 0%	4%	0%
	28 respondents	S				
5. Our school's leaders hold themselves accountable for	22		4	1 (1	0
student learning.	79%		4%	4% 09	% 4%	0%
	28 respondents	S				
6. Our school's leaders hold all staff members accountable	25		2	0 0	1	0
for student learning.	89%		%	0% 0%	4 %	0%
7 Our oak calle la adam no sulanku our kusta at ff	28 respondents	S				
Our school's leaders regularly evaluate staff members on criteria designed to improve teaching and learning.	25		1	1 0	1	0

8. Our school's leaders ensure all staff member	rs use
supervisory feedback to improve student learning	na.

- **9.** Our school's leaders engage effectively with all stakeholders about the school's purpose and direction.
- **10.** Our school's leaders provide opportunities for stakeholders to be involved in the school.

89% 28 respondents	4%	4%	0%	4%	0%
24	2	1	0	1	0
86% 28 respondents	7%	4%	0%	4%	0%
21	5	1	0	1	0
75% 28 respondents	18%	4%	0%	4%	0%
21	5	1	0	1	0
75% 28 respondents	18%	4%	0%	4%	0%

E. Teaching and Assessing for Learning	Strongly Agree	Agree	Neutral	Disagree	Strongly Disagree	Not Applicable
Section score: 4.67 Network average: 3.97	5	4	3	2	1	
			Number	of Respons	ses	
		Pe	rcentage o	of Total Res	ponses	
1. All teachers in our school monitor and adjust curriculum,	18		7	0	I 0	0
instruction, and assessment based on data from student assessments and examination of professional practice.	69% 26 respondents		7%	0% 4	% 0%	0%
2. All teachers in our school personalize instructional	18		7	0	0	0
strategies and interventions to address individual learning needs of students.	69% 26 respondents		7%	0% 4	% 0%	0%
3. All teachers in our school regularly use instructional	21	4	2	0 2	1	0
strategies that require student collaboration, self-reflection, and development of critical thinking skills.	81% 26 respondents	_	% ()% 89	4%	0%
4. All teachers in our school use a variety of technologies as	20		6	0	0	0
instructional resources.	77% 26 respondents		3%	0% 0	% 0%	0%
5. All teachers in our school use a process to inform	18		7	0	0	0
students of their learning expectations and standards of performance.	69% 26 respondents		7%	0% 4	% 0%	0%
6. All teachers in our school provide students with specific	12	1	12	0	1 1	0
and timely feedback about their learning.	46%	4(6%	0% 4	% 4%	0%

26 respondents

7. All teachers in our school use multiple types of	16	8	0	2	0	0
assessments to modify instruction and to revise the curriculum.	62% 26 respondents	31%	0%	8%	0%	0%
8. All teachers in our school use consistent common	19	7	0	0	0	0
grading and reporting policies across grade levels and courses based on clearly defined criteria.	73%	27%	0%	0%	0%	0%
The second secon	26 respondents					
9. All teachers in our school participate in collaborative	22	4	0	0	0	0
learning communities that meet both informally and formally across grade levels and content areas.	85%	15%	0%	0%	0%	0%
doloco gilaco io iolo di la content di caco.	26 respondents					
10. All teachers in our school have been trained to implement a formal process that promotes discussion about	21	4	1	0	0	0
student learning (e.g., action research, examination of	81%	15%	4%	0%	0%	0%
student work, reflection, study teams, and peer coaching).	26 respondents					
11. In our school, challenging curriculum and learning	24	2	0	0	0	0
experiences provide equity for all students in the development of learning, thinking, and life skills.	92%	8%	0%	0%	0%	0%
development of loanning, annumg, and me office.	26 respondents					
12. In our school, related learning support services are	18	8	0	0	0	0
provided for all students based on their needs.	69%	31%	0%	0%	0%	0%
	26 respondents					
13. In our school, a formal structure exists so that each	23	1	2	0	0	0
student is well known by at least one adult advocate in the school who supports that student's educational experience.	88%	4%	8%	0%	0%	0%
	26 respondents					
14. In our school, all staff members use student data to	15	8	0	2	1	0
address the unique learning needs of all students.	58%	31%	0%	8%	4%	0%
	26 respondents					
15. In our school, staff members provide peer coaching to	20	5	1	0	0	0
teachers.	77%	19%	4%	0%	0%	0%
	26 respondents					
16. In our school, a formal process is in place to support	18	7	0	0	0	1
new staff members in their professional practice.						

	69% 26 respondents	27%	0%	0%	0%	4%
17. In our school, all staff members participate in	23	3	0	0	0	0
continuous professional learning based on identified needs of the school.	88% 26 respondents	12%	0%	0%	0%	0%
18. In our school, a professional learning program is	23	3	0	0	0	0
designed to build capacity among all professional and support staff members.	88% 26 respondents	12%	0%	0%	0%	0%
19. In our school, all school personnel regularly engage	17	6	0	2	1	0
families in their children's learning progress.	65% 26 respondents	23%	0%	8%	4%	0%
20. In our school, all stakeholders are informed of policies,	23	2	1	0	0	0
processes, and procedures related to grading and reporting	88%	8%	4%	0%	0%	0%
	26 respondents					

F. Resources and Support Systems	Strongly Agree	Agree	Neutral	Disagree	Strongly Disagree	Not Applicable
Section score: 4.9 Network average: 4.08	5	4	3	2	1	
			Number	of Respons	es	
		Pe	rcentage o	of Total Res	ponses	
Our school provides qualified staff members to support	20		6	0 0	0	0
student learning.	77% 26 respondents		3%	0% 0%	0 %	0%
2. Our school provides instructional time and resources to	24		2	0 0	0	0
support our school's goals and priorities.	92% 26 respondents		% 0	0%	0%	0%
3. Our school provides sufficient material resources to meet	26		0	0 0	0	0
student needs.	100% 26 respondents		% 0	0%	0%	0%
	24		1	1 0	0	0
4. Our school provides protected instructional time.	92% 26 respondents		% 4	1% 0%	0%	0%
5. Our school provides a variety of information resources to	25		1	0 0	0	0
support student learning.	96% 26 respondents		% 0	0% 0%	0%	0%
6. Our school provides a plan for the acquisition and	25		0	1 0	0	0
support of technology to support student learning.	96%	0	% 4	l% 0%	6 0%	0%

26 respondents

7. Our school provides a plan for the acquisition and	24	1	1	0	0	0
support of technology to support the school's operational	92%	4%	4%	0%	0%	0%
needs.	26 respondents					
8. Our school provides high quality student support services	s 17	8	1	0	0	0
(e.g., counseling, referrals, educational, and career planning).	65%	31%	4%	0%	0%	0%
F.G	26 respondents					
9. Our school provides opportunities for students to	24	2	0	0	0	0
participate in activities that interest them.	92%	8%	0%	0%	0%	0%
	26 respondents					
10. Our school maintains facilities that support student	26	0	0	0	0	0
learning.	100%	0%	0%	0%	0%	0%
	26 respondents					
11. Our school maintains facilities that contribute to a safe	26	0	0	0	0	0
environment.	100%	0%	0%	0%	0%	0%
	26 respondents					

G. Using Results for Continuous Improvement

Section score: 4.88 Network average: 4.1

Strongly Agree	Agree	Neutral	Disagree	Strongly Disagree	Not Applicable
5	4	3	2	1	

Ç	5	4	3	2	1				
	Number of Responses								
	Percentage of Total Responses								
Our school uses multiple assessment measures to determine student learning and school performance.	22	3	0	0	0	0			
	88% 25 respondents	12%	0%	0%	0%	0%			
2. Our school employs consistent assessment measures across classrooms and courses.	20	4	0	1	0	0			
	80% 25 respondents	16%	0%	4%	0%	0%			
3. Our school has a systematic process for collecting, analyzing, and using data.	23	2	0	0	0	0			
	92% 25 respondents	8%	0%	0%	0%	0%			
4. Our school ensures all staff members are trained in the evaluation, interpretation, and use of data.	18	7	0	0	0	0			
	72% 25 respondents	28%	0%	0%	0%	0%			
5. Our school uses data to monitor student readiness and success at the next level.	24	1	0	0	0	0			
	96% 25 respondents	4%	0%	0%	0%	0%			
6. Our school leaders monitor data related to student achievement.	24	1	0	0	0	0			
	96% 25 respondents	4%	0%	0%	0%	0%			
7. Our school leaders monitor data related to school continuous improvement goals.	25	0	0	0	0	0			

100%	0%	0%	0%	0%	0%
25 respondents					

H. Open-Ended Questions

- 1. What do you like best about our school?
- 2. What do you like least about our school?
- 3. What is one suggestion you would like to offer to improve our school?